## China set to bring back emerging markets equities

Monthly forecast update: Our fundamental view on the macroeconomic outlook remains broadly unchanged. Most advanced economies should fall into recession in 2023, but central banks will be reluctant to cut rates, given the still very tight labour markets. Two recent developments, however, have brightened this downbeat outlook. First, the mild European winter has alleviated the risk of a major energy crisis. Second, the Chinese government's U-turn on its COVID policy and the renewed focus on the economy suggest that the rebound should come earlier and be stronger than previously anticipated. On the fixed income side, we maintain our positive outlook for fixed income developed markets' as rates structures have repriced substantially and most of their economies are set to fall into recession. Despite the recent tightening in credit spreads, we remain cautious with regard to credit, with a preference for IG vs High Yield. With regard to currencies, we stick to our expectation that the US dollar should continue to weaken because of relative yield movements, a fast deceleration of the US cycle and the Chinese reopening. Finally, in equities, we are upgrading Chinese and EM equities to most preferred, driven by the end to zero-COVID, reduced regulatory headwinds and an improving backdrop for China real estate. Additionally, we have downgraded Swiss equities and Japanese equities, driven by FX.

### This week's highlights

Monthly macro and strategy forecast update	2
Global macro	2
Fixed income	3
FX	5
Equities	6
Economic Calendar Week of 16/01 – 20/01/2023	10

Market Performance Global Markets in Local Currencies

### Contacts

### Dr. Karsten Junius, CFA Chief Economist karsten.junius@jsafrasarasin.com +41 58 317 32 79

### Raphael Olszyna-Marzys

International Economist raphael.olszyna-marzys@jsafrasarasin.com +41 58 317 32 69

### Mali Chivakul

Emerging Markets Economist mali.chivakul@jsafrasarasin.com +41 58 317 33 01

### **Alex Rohner**

Fixed Income Strategist alex.rohner@jsafrasarasin.com +41 58 317 32 24

### **Dr. Claudio Wewel**

FX Strategist claudio.wewel@jsafrasarasin.com +41 58 317 32 26

### Wolf von Rotberg

11

Equity Strategist wolf.vonrotberg@jsafrasarasin.com +41 58 317 30 20

### Monthly macro and strategy forecast update

Dr. Karsten Junius, CFA Chief Economist Raphael Olszyna-Marzys International Economist Mali Chivakul Emerging Markets Economist Alex Rohner Fixed Income Strategist Dr. Claudio Wewel FX Strategist Wolf von Rotberg Equity Strategist

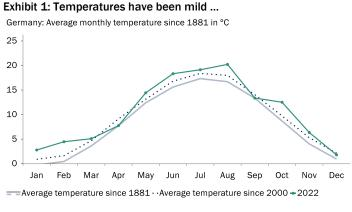
We still expect most advanced economies to fall into recession this year, but our view has become a bit less downbeat

The probability of energy rationing this winter, a key downside risk to the outlook for the European economy, has fallen Our fundamental view on the macro outlook remains broadly unchanged. Most advanced economies should fall into recession this year, but central banks will be reluctant to cut rates, given tight labour markets. Two recent developments, however, have brightened this downbeat outlook. First, the mild European winter has alleviated the risk of a major energy crisis. Second, the Chinese government's U-turn on its COVID policy and the renewed focus on the economy suggest that the rebound should come earlier and be stronger than previously anticipated. We maintain our positive outlook for fixed income developed markets' as their rates structures have repriced substantially and most of their economies are set to fall into recession. Despite the recent tightening in credit spreads, we remain cautious with regard to credit, with a preference for IG vs High Yield. We stick to our expectation that the US dollar should continue to weaken because of relative yield moves, a fast deceleration of the US cycle and the Chinese reopening. We are upgrading Chinese and EM equities to most preferred, driven by the end to zero-COVID, reduced regulatory headwinds and an improving backdrop for China real estate. Additionally, we have downgraded Swiss equities and Japanese equities, driven by FX.

### Global macro

Our macroeconomic outlook remains broadly unchanged: we still expect most advanced economies to fall into recession this year, the global manufacturing cycle to weaken further over the coming months, and central banks to start cutting rates only in 2024. Still, our view has become a bit more optimistic, for two reasons.

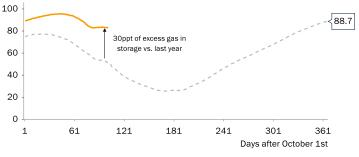
First, the downside risk of forced energy rationing in Europe, and associated deep cuts to industrial production, has receded. A mild European winter, at least so far, has to be thanked for. Gas tanks remain close to full, and prices are down to pre-invasion levels (Exhibits 1-2). The recession in the euro area is likely to be shallower than previously expected. We have therefore revised up our 2023 GDP growth forecast for the bloc to 0%, from -0.5% previously. We have also raised our terminal (deposit) rate forecast for the ECB to 3.5%, from 3% previously, given the ECB's much more hawkish forward guidance. Everything else equal, tighter policy should weigh on economic growth, though that impact is likely only to be felt in the latter part of this year and in 2024, given the policy transmission lags. Better-behaved inflation data in the US over the past several months should allow the Fed to move in smaller 25bps steps, and we now see the Fed Funds rate peaking at 5.25% in the second quarter, instead of 5.5% previously.



Source: Macrobond, Bank J. Safra Sarasin, 11.01.2023



Europe natural gas inventory as % storage capacity, evolution through year



- -Oct 2021 - Sep 2022 -Oct 2022 - Sep 2023

Source: Macrobond, Bank J. Safra Sarasin, 11.01.2023



13 January 2023

China's economic recovery should come earlier and stronger than previously anticipated

Services consumption should rebound first. A recovery in the housing market will take more time

China's reopening will put upward pressure on the oil price, but metals demand should improve more gradually. Parts of the world that have put no restrictions on Chinese tourists stand to gain

China's reopening should offset some of the blow from higher interest rates on global growth The second reason for our <u>'slight whiff of optimism'</u> results from the turnaround in China's COVID policy and the government's commitment to boost growth in 2023. To be clear, China's economic situation in the coming weeks will be difficult, with COVID infections remaining elevated. The 'good' news, however, is that they should peak at the end of the month already, leaving December and January as the worst months in terms of the negative economic implications from the wave of infections (Exhibit 3). As a result, we have pulled forward the expected rebound in economic activity to the second quarter, from the second half of the year. Together with the anticipation for more government support, we now see GDP expanding by 4.8% this year, compared with our earlier forecast of 4.4%.

Services consumption, such as travel, tourism, entertainment, catering, should rebound first, while a recovery in goods consumption may be more gradual (Exhibit 4). Once the labour market in the services sector improves, consumer sentiment should pick up, likely leading to a stabilisation in housing demand and eventually housing starts. Finally, we have also raised our 2023 inflation forecast from 2% to 2.9% as we expect price pressures to increase following the reopening of the economy.

A rebound in travel and tourism should add to oil demand and put some upward pressure on oil prices, which poses an upside risk to our headline inflation forecasts more broadly. Outbound tourism, which restarted on January 8, should benefit Hong Kong and Macau most in the near term. Other countries that have not imposed any restrictions on Chinese tourists also stand to gain (e.g., Thailand and Vietnam). Once cases subside in China, countries that have imposed restrictions such as the EU, Japan and Korea are likely to remove them. Outbound tourism should gather pace in the second quarter and discretionary consumer products tied to outbound tourism should also benefit. Metals demand should improve more gradually given our view on the housing market.

In short, China's reopening should offset some of the blow from higher interest rates on global growth, though the nature of the rebound implies that its impact will take some time to filter through to the global economy.



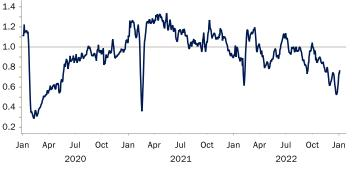
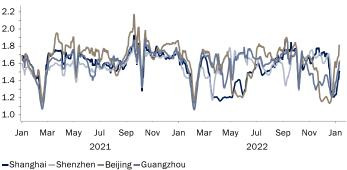


Exhibit 4: On the road again

China, Traffic, Roads, Congestion, Index, 7-day average



Source: Macrobond, Bank J. Safra Sarasin, 11.01.2023

The environment for fixed income is generally positive

### Fixed income

Source: Macrobond, Bank J. Safra Sarasin. 11.01.2023

The environment for fixed income markets has become substantially more positive as (1) developed markets' (DMs) rates structures have repriced significantly over the past 12 months, incorporating tight monetary policy for years to come, (2) the global economic cycle is slowing sharply, and (3) headline inflation should trend meaningfully lower over the next 12 to 18 months. While the Fed and the Bank of England will likely moderate their

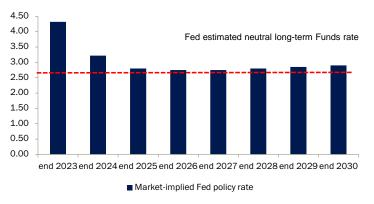


pace of rate hikes, we expect the ECB to continue to hike in 50bp increments in February and March.

Slight upward revision to 10y euro area yields due to higher expected ECB policy rates

We have revised up our policy rate forecast for the ECB (to 3.5%), hence we have made a slight upward adjustment to our euro area yield targets. But we continue to expect lower yields by the end of 2023 and 2024.

### Exhibit 5: Rates structures still pricing tight policy



Source: Bloomberg, Bank J. Safra Sarasin, 11.01.2023

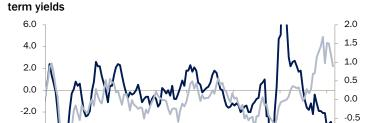


Exhibit 6: Weak economic cycle points to downward pressure on long-



Source: Bloomberg, Bank J. Safra Sarasin, 11.01.2023

Rates structures still pricing tight policy

We are still reluctant to give a green light for credit just yet Although rate expectations for Anglo-Saxon central banks have eased somewhat recently, rate structures are still pricing tight policy for years to come. That is, they are pricing policy rates that are higher than what is considered a neutral level (Exhibit 5). Given the expected downturn in the global economic cycle (Exhibit 6), the pricing looks attractive. We therefore conclude that the risk/return trade-off for fixed income instruments is vastly improved, and they should deliver substantially better returns in 2023.

-4.0

-60

2011

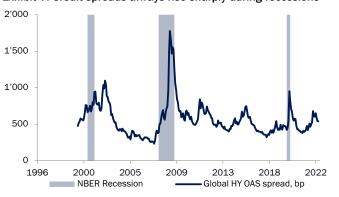
Volatility will persist as markets grapple with pricing peak policy rates, but investors are advised to use the volatility to incrementally add exposure to high quality duration to prepare for an eventual central bank pivot. Historically, bond markets have started to rally sustainably after the last hike in the rate cycle.

We already commented on the fact that credit spreads had not widened as much as one would have expected in 2022 (see our Cross Asset Weekly " Wider spreads, but maybe not wide enough", 25th November 2022). The fact that central banks stay tighter for longer should increase the odds of a recession, and hence the risk of wider spreads. Historically, credit spreads have always risen sharply during recessions (Exhibit 7). Nevertheless, after hitting a high at the end of September 2022, credit spreads have retracted half of the 2022 widening over the past 3 months. The tightening was due to the expectations of a potentially faster drop in inflation, fewer additional rate hikes (or even cuts in H2 2023), and hence a more benign growth environment in 2023. It goes without saying that a shallow economic downturn in 2023 would likely not be enough to move spreads meaningfully wider from here and would justify the recent tightening move. We remain cautious, however. It is important to remember that the bulk of the aggressive central bank tightening has happened over the last 6 to 10 months only and will therefore continue to have an impact on the real economy over the coming quarters. The risk remains therefore that markets underestimate the headwinds for the global economy and overestimate the willingness of central banks to provide support for markets (Exhibit 8). Given their lower spread volatility, we still prefer Investment Grade bonds (IG) to the more susceptible High Yield sector.

Start accumulating high quality duration to prepare for an eventual central bank pivot



13 January 2023



### Exhibit 7: Credit spreads always rise sharply during recessions

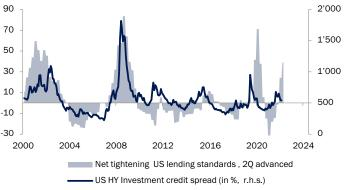


Exhibit 8: Tighter financial conditions to be a headwind for the economy

Source: Bloomberg, Bank J. Safra Sarasin, 11.01.2023

Source: Bloomberg, Bank J. Safra Sarasin, 11.01.2023

Carry is most powerful over long horizons

In order to get a feel for the current attractiveness of credit versus governments, it is helpful to look at the breakeven spreads for different fixed income sub-classes over different horizons. We define the breakeven spread increase as the magnitude of spread widening that would erode excess carry over respective government bonds. A few points are noteworthy: (1) current spreads are roughly at historical long-term averages, that is, a recession is likely not priced in, and (2) carry is most powerful over longer term horizons. While credit looks reasonably attractive over a 12-month horizon, breakeven spreads are relatively small over shorter horizons. Risks remain elevated in the shorter term, in particular for sub-classes at the lower end of the credit spectrum, given current high credit volatility (Exhibit 9).

### Exhibit 9: Credit susceptible to wider spreads over shorter investment horizons

	Starting spread Duration		Breakeven	Breakeven spread increase		Breakeven spread		d
			3m	6m	12m	3m	6m	12m
Global HY	550	) 4.2	70	131	344	620	681	894
Global IG	149	6.3	12	24	56	161	173	205
CEMBI	317	4.3	39	74	193	357	391	510
EMBIG	459	6.8	35	68	159	494	526	617
CEMBI HY	602	4.0	80	150	401	682	752	1003
CEMBI IG	177	4.7	20	37	95	197	215	272
EMBIG HY	815	5.6	76	146	356	892	961	1171
EMBIG IG	151	7.9	10	19	43	161	170	194

Source: Bloomberg, Bank J. Safra Sarasin, 12.01.2023

### <u>FX</u>

### US dollar weakening trend to carry on in 2023

In FX, we expect US dollar weakness to carry on this year. In our view, these dynamics will be driven by three major factors (see FX Atlas January 2023). First, the Fed's rate hiking cycle itself points towards this direction. According to the playbook of previous hiking cycles, the US dollar starts to weaken well before the Fed hikes to its peak rate, reflecting the expected narrowing of the dollar's policy rate advantage as other G10 central banks are catching up (Exhibit 10). Second, the relatively faster pace at which the US cycle currently slows versus the rest of the world argues for continued dollar depreciation. And third, the reopening of the Chinese economy is set to additionally weigh on the US dollar.



13 January 2023

We expect the Japanese yen to trend up most strongly, while both the euro and the franc should hold up well In consequence, we have raised our year-end target for EUR-USD from 1.05 to 1.10, given that euro area activity is holding up better than expected, which is helped by falling energy prices and the Chinese recovery. We continue to expect that the Japanese yen will be the top performer in 2023, given that the continued rise in Japanese inflation argues for further BoJ policy normalisation steps going forward. This should push the USD-JPY pair closer towards the 120-level. Despite some possible near-term weakness, the Swiss franc should hold up well against the global recessionary backdrop and Switzerland's continued inflation advantage. We expect pound sterling to remain range bound versus the US dollar, while we will likely see some retracement against the euro. Lastly, we think that gold should mainly benefit from a weaker dollar (Exhibit 11), while the precious metal is set to benefit from a possible pick up in Chinese consumer demand and a drop in real yields further down the road.

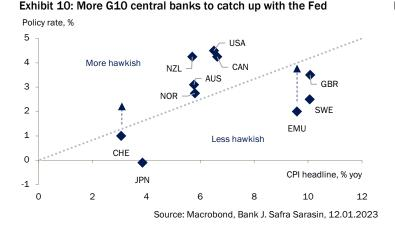


Exhibit 11: Gold prices should primarily rise on dollar weakening 6m % changes



Source: Macrobond, Bank J. Safra Sarasin, 12.01.2023

### **Equities**

We are upgrading Chinese and EM equities to most preferred, driven by the end to zero-COVID, reduced regulatory headwinds and an improving backdrop for China real estate In equities, the most notable change this month is the upgrade of Chinese and emerging markets equities to "most preferred". This follows the removal of COVID restrictions in China, which, combined with a moderation of regulatory activity in the tech space and a revival of construction activity, should lead to a solid growth rebound in 2023. Given that these restrictive measures have culminated in Chinese equity underperformance over the past two years, the market stands to benefit substantially from their removal. Put differently, it is not only the economic rebound which should help earnings of Chinese corporates, but also the removal of the regulatory overlay, which has heavily weighed on valuations (Exhibits 12 & 13).

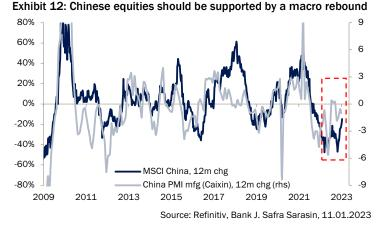
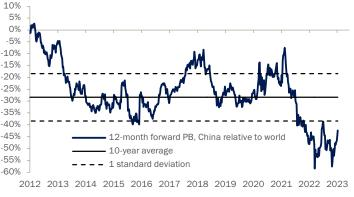


Exhibit 13: Chinese equities' relative valuations are looking attractive



Source: Refintiv, Bank J. Safra Sarasin, 11.01.2023





Chinese equities continue to look attractive, despite the outperformance since October

We believe that the Chinese equity market has further to go in the current cycle, given that even after the 25% rebound (vs global equities) from its October troughs, it continues to trade more than 30% below its relative levels over the past 10 years (Exhibit 14). Given that China continues to account for more than 30% of EM equity market capitalisation (ahead of India in second place with 15%), we are also upgrading our view on EM equities (Exhibit 15). This is further supported by i) the positive impact that an increase in Chinese demand should have on metals prices and ii) our generally cautious view on the US dollar for 2023. Given that a weaker US dollar reduces the pressure on EM central banks to follow the Fed and eases the stress on EM domestic US dollar creditors, it is generally positive for EM assets.

#### Exhibit 14: Chinese equities remain 30% below 2010 levels



### Exhibit 15: Chinese equities are still the dominant driver of EM equities

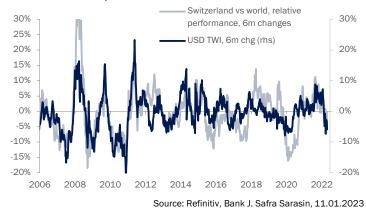


Source: Refinitiv, Bank J. Safra Sarasin, 10.01.2023

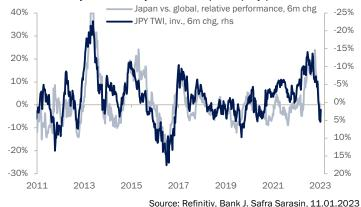
We have downgraded Swiss equities and Japanese equities, driven by FX

FX views also play a major role in our preference changes for Swiss equities and Japanese equities. We have downgraded both, to neutral and "least preferred", respectively. Swiss equities tend to be correlated positively with the US dollar and should thus be facing increasing headwinds in the coming months (Exhibit 16). Japanese equities continue to suffer from a stronger yen, which we expect to appreciate further in 2023, given a moderation of yield increases and a cooling global macro backdrop (Exhibit 17).

### Exhibit 16: Swiss equities tend to suffer from a weaker US dollar



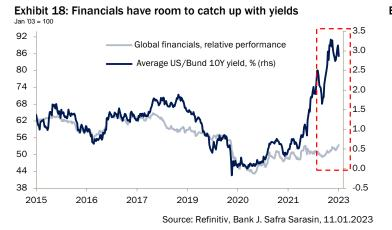
#### Exhibit 17: The yen is the key driver of Japan equity performance



Lastly, two key convictions which we are holding are i) a preference for global financials, which we believe should structurally benefit from higher rates, while they still appear attractively valued (Exhibit 18), and ii) a preference for small- and mid-cap stocks in Switzerland vs large caps. In this case, it is not only a weaker US dollar which should help – given its negative impact on Swiss large-caps – but also i) the more pronounced China

We have a preference for financials and like Swiss mid-caps

13 January 2023



exposure of Swiss mid-cap names as well as ii) attractive valuation levels, which have served well in guiding future performance over past years (Exhibit 19).



Exhibit 19: Valuations of Swiss mid-caps indicate outperformance

Source: Refinitiv, Bank J. Safra Sarasin, 11.01.2023

### Exhibit 20: JSS Forecast overview

### Breakdown per Asset Class

Equities Countries / Regions	
USA	→
Eurozone	→
Switzerland	→
United Kingdom	•
Japan	•
Emerging Markets	1
China	1

Equity Sectors	
Energy	→
Materials	V
Industrials	•
Consumer Discretionary	→
Consumer Staples	1
Health Care	1
Banks	1
Insurance	→
Information Technology	→
Communication Services	→
Real Estate	→
Utilities	1

### Fixed Income Performance

US Treasuries	→
German Bunds	→
UK Gilts	→
Swiss Eidgenossen	→
IG Credit	→
HY Credit	. ↓
EM USD Government Bonds	↓



Asset class views (overweight, neutral, underweight) express a tactical recommendation with a 3-month horizon. Tactical views might diverge from year-end stock index targets, which are based on our long-term economic and interest rate forecasts.

### **Stock Index Price Targets**

	12.01.	2Q23	4Q23	4Q24
S&P 500	3'983	3'920	4'000	4'400
MSCI UK	2'239	2'122	2'100	2'300
DJ Euro Stoxx 50	4'127	3'747	3'700	4'100
DAX	15'058	13'962	14'000	16'000
SMI	11'288	10'965	11'200	12'200
MSCI Japan	1'164	1'124	1'100	1'300
MSCI EM	1'018	1'003	1'050	1'100
MSCI China	71	70	75	80

### Key Policy Rates in %

	12.01.	2Q23	4Q23	4Q24
US Fed Funds	4.50	5.25	5.25	3.50
EUR Depo Rate	2.00	3.50	3.50	2.00
CHF Saron	0.94	1.75	2.00	1.00
BoE Base Rate	3.50	4.00	4.00	2.00
JP 0/N Call Rate	-0.02	0.00	0.15	0.15

### Bond Yields (10yr Benchmark)

	12.01.	2Q23	4Q23	4Q24
USA	3.45	3.85	3.60	3.00
Germany	2.13	2.35	2.05	1.75
Switzerland	1.16	1.45	1.25	1.25
United Kingdom	3.33	3.55	3.65	3.25
Japan	0.42	0.50	0.75	0.75

### **FX-Forecasts**

	12.01.	2Q23	4Q23	4Q24
EUR-CHF	1.00	0.97	0.95	0.93
EUR-USD	1.08	1.08	1.10	1.12
EUR-GBP	0.89	0.89	0.90	0.90
GBP-USD	1.22	1.21	1.22	1.24
USD-JPY	129	125	122	118
USD-CHF	0.93	0.89	0.86	0.83
USD-CNY	6.76	6.80	6.80	6.80
Gold, USD per ounce	1'891	1'860	1'900	1'950

#### Macro Forecasts

		2022	2023	2024
US	GDP	2.1	-0.5	1.0
	CPI	8.0	3.6	2.5
Euroland	GDP	3.2	0.0	1.0
	CPI	8.4	5.3	2.8
Switzerland	GDP	2.0	0.6	1.1
	CPI	2.8	2.5	1.4
UK	GDP	4.0	-1.2	0.8
	CPI	9.1	7.2	2.6
Japan	GDP	1.2	1.3	1.0
	CPI	2.5	2.1	1.3
China	GDP	2.7	4.8	4.9
	CPI	2.0	2.7	3.0

### **Economic Calendar**

# Week of 16/01 - 20/01/2023

					Consensus	
Country	Time	Item	Date	Unit	Forecast	Prev.
Monday,	16.01.20	23				
JN	00:50	PPI MoM	Dec	mom	0.40%	0.70%
	00:50	PPI YoY	Dec	уоу	9.50%	9.30%
Tuesday,	17.01.20	)23				
GE	11:00	ZEW Expectations	Jan	Index	-16.70	-23.30
US	14:30	Empire Manufacturing	Jan	Index	-7.50	-11.20
Wednesd	lay, <b>18</b> .02	1.2023				
JN	08:00	BoJ Policy Balance Rate	Jan18	%		-0.10%
	08:00	BoJ 10yr Yield Target	Jan18	%		0.00%
UK	08:00	CPI MoM	Dec	mom		0.40%
	08:00	CPI YoY	Dec	уоу	10.60%	10.70%
US	13:00	MBA Mortgage Applications	Jan	WOW		1.20%
	14:30	NY Fed Services Bus. Activity	Jan	Index		-17.60
	14:30	Retail Sales Control Group	Dec	mom	-0.60%	-0.20%
	14:30	PPI Ex Food, Energy MoM	Dec	mom	0.10%	0.40%
	14:30	PPI Ex Food, Energy YoY	Dec	уоу	5.40%	6.20%
Thursday	, <b>19.01.2</b>	023				
US	14:30	Building Permits	Dec	Index	1370k	1351k
	14:30	Philadelphia Fed Business Outl.	Jan	Index	-10.80	-13.80
	14:30	Initial Jobless Claims	Jan14	1'000		
Friday, 2	0.01.202	3				
UK	08:00	Retail Sales Ex Auto, Fuel MoM	Dec	mom		-0.30%
	08:00	Retail Sales Ex Auto, Fuel YoY	Dec	уоу		-5.90%
GE	08:00	PPI MoM	Dec	mom		-3.90%
	08:00	PPI YoY	Dec	уоу	20.70%	28.20%

Source: Bloomberg, J. Safra Sarasin as of 12.01.2023

### **Market Performance**

# **Global Markets in Local Currencies**

Government Bonds	Current value	∆ <b>1W</b>	$\Delta$ YTD	TR YTD in %
Swiss Eidgenosse 10 year (%)	1.15	-14	-46	3.5
German Bund 10 year (%)	2.15	-6	-42	2.9
UK Gilt 10 year (%)	3.33	-16	-34	2.6
US Treasury 10 year (%)	3.45	-11	-42	3.5
French OAT - Bund, spread (bp)	45	-6	-9	
Italian BTP - Bund, spread (bp)	182	-20	-33	
Stock Markets	Level	P/E ratio	1W TR in %	TR YTD in %
SMI - Switzerland	11'288	16.2	2.1	5.2
DAX - Germany	15'058	12.0	4.3	8.1
MSCI Italy	819	8.5	3.4	8.3
IBEX - Spain	8'828	11.3	2.9	7.7
DJ Euro Stoxx 50 - Eurozone	4'127	12.4	4.3	8.9
MSCIUK	2'239	10.3	2.0	4.5
S&P 500 - USA	3'983	17.7	4.6	3.8
Nasdaq 100 - USA	11'460	21.7	6.7	4.8
MSCI Emerging Markets	1'018	12.3	3.5	6.5
Forex - Crossrates	Level	3M implied	<b>1W</b> in %	YTD in %
		volatility		
USD-CHF	0.93	8.9	0.1	0.5
EUR-CHF	1.01	6.7	2.0	1.8
GBP-CHF	1.13	8.5	1.0	1.3
EUR-USD	1.08	8.5	1.8	1.2
GBP-USD	1.22	10.6	0.9	0.9
USD-JPY	128.7	13.8	-2.5	-1.8
EUR-GBP	0.89	7.4	1.0	0.4
EUR-SEK	11.29	7.8	0.8	1.2
EUR-NOK	10.73	9.9	0.9	2.2
Commodities	Level	3M realised	<b>1W</b> in %	YTD in %
		volatility		
Bloomberg Commodity Index	111	18.8	2.3	-1.6
Brent crude oil - USD / barrel	83	41.1	7.0	-2.5
Gold bullion - USD / Troy ounce	1'896	14.8	3.4	3.9

Source: J. Safra Sarasin, Bloomberg as of 12.01.2023

13 January 2023

### Important legal Information

This document has been prepared by Bank J. Safra Sarasin Ltd ("Bank") for information purposes only. It is not the result of financial research conducted. Therefore, the "Directives on the Independence of Financial Research" of the Swiss Bankers Association do not apply to this document.

This document is based on publicly available information and data ("the Information") believed to be correct, accurate and complete. The Bank has not verified and is unable to guarantee the accuracy and completeness of the Information contained herein. Possible errors or incompleteness of the Information do not constitute legal grounds (contractual or tacit) for liability, either with regard to direct, indirect or consequential damages. In particular, neither the Bank nor its shareholders and employees shall be liable for the views contained in this document. Third party data providers make no warranties or representations of any kind relating to the accuracy, completeness or timeliness of the data provided and shall have no liability for any damages of any kind relating to such data.

This document does not constitute a request or offer, solicitation or recommendation to buy or sell investment instruments or services. It should not be considered as a substitute for individual advice and risk disclosure by a qualified financial, legal or tax advisor. You are reminded to read all relevant documentation before making any investment, including risk warnings, and to seek any specialist financial or tax advice that you need. You are not permitted to pass this document on to others, apart from your professional advisers. If you have received it in error please return or destroy it.

Past performance is no indication of current or future performance. Investments in foreign currencies are subject to exchange rate fluctuations. Exchange rate risk will apply if the investor's reference currency is not the same as the investment currency. Information containing forecasts are intended for information purpose only and are neither projections nor guarantees for future results and could differ significantly for various reasons from actual performance. The views and opinions contained in this document, along with the quoted figures, data and forecasts, may be subject to change without notice. There is no obligation on the part of Bank or any other person to update the content of this document. The Bank does not accept any liability whatsoever for losses arising from the use of the Information (or parts thereof) contained in this document. Neither this document nor any copy thereof may be sent to or taken into the United States or distributed in the United States or to a US person. This information is not directed to any person in any jurisdiction where (by reason of that person's nationality, residence or otherwise) such distribution is prohibited and may only be distributed in countries where its distribution is legally permitted.

### Bloomberg

"Bloomberg®" and the referenced Bloomberg Index/Indices are service marks of Bloomberg Finance L.P. and its affiliates, including Bloomberg Index Services Limited ("BISL"), the administrator of the index (collectively, "Bloomberg") and have been licensed for use for certain purposes by Bank J. Safra Sarasin Ltd. Bloomberg is not affiliated with Bank J. Safra Sarasin Ltd, and Bloomberg does not approve, endorse, review, or recommend the financial instrument(s) mentioned in this publication. Bloomberg does not guarantee the timeliness, accurateness, or completeness of any data or information relating to the financial instrument(s) mentioned in this publication.

### ICE Data Indices

Source ICE Data Indices, LLC ("ICE DATA"), is used with permission. ICE Data, its affiliates and their respective third party suppliers disclaim any and all warranties and representations, express and/or implied, including any warranties of merchantability or fitness for a particular purpose or use, including the indices, index data and any data included in, related to, or derived therefrom. Neither ICE Data, its affiliates or their respective third party providers shall not be subject to any damages or liability with respect to the adequacy, accuracy, timeliness or completeness of the indices or the index data or any component thereof, and the indices and index data and all components thereof are provided on an "as is" basis and your use is at your own risk. ICE Data, its affiliates and their respective third party suppliers do not sponsor, endorse, or recommend Bank J. Safra Sarasin Ltd, or any of its products or services.

### J.P. Morgan

Information has been obtained from sources believed to be reliable but J.P. Morgan does not warrant its completeness or accuracy. The Index is used with permission. The Index may not be copied, used, or distributed without J.P. Morgan's prior written approval. Copyright 2020, J.P. Morgan Chase & Co. All rights reserved.

### **MSCI** Indices

Source: MSCI. The MSCI information may only be used for your internal use, may not be reproduced or redisseminated in any form and may not be used as a basis for or a component of any financial instruments or products or indices. None of the MSCI information is intended to constitute investment advice or a recommendation to make (or refrain from making) any kind of investment decision and may not be relied on as such. Historical data and analysis should not be taken as an indication or guarantee of any future performance analysis, forecast or prediction. The MSCI information is provided on an "as is" basis and the user of this information assumes the entire risk of any use made of this information. MSCI, each of its affiliates and each other person involved in or related to compiling, computing or creating any MSCI information (collectively, the "MSCI Parties") expressly disclaims all warranties (including, without limitation, any warranties of originality, accuracy, completeness, time-liness, non-infringement, merchantability and fitness for a particular purpose) with respect to this information. Without limiting any of the fore-going, in no event shall any MSCI Party have any liability for any direct, indirect, special, incidental, punitive, consequential (including, without limitation, lost profits) or any other damages. (www.msci.com)

13 January 2023

### SMI

SIX Swiss Exchange AG ("SIX Swiss Exchange") is the source of SMI Indices® and the data comprised therein. SIX Swiss Exchange has not been involved in any way in the creation of any reported information and does not give any warranty and excludes any liability whatsoever (whether in negligence or otherwise) – including without limitation for the accuracy, adequateness, correctness, completeness, timeliness, and fitness for any purpose – with respect to any reported information or in relation to any errors, omissions or interruptions in the SMI Indices® or its data. Any dissemination or further distribution of any such information pertaining to SIX Swiss Exchange is prohibited.

### **Distribution Information**

Unless stated otherwise this publication is distributed by Bank J. Safra Sarasin Ltd (Switzerland).

The Bahamas: This publication is circulated to private clients of Bank J. Safra Sarasin (Bahamas) Ltd, and is not intended for circulation to nationals or citizens of The Bahamas or a person deemed 'resident' in The Bahamas for the purposes of exchange control by the Central Bank of The Bahamas.

**Dubai International Financial Centre (DIFC):** This material is intended to be distributed by Bank J. Safra Sarasin Asset Management (Middle East) Ltd ["BJSSAM"] in DIFC to professional clients as defined by the Dubai Financial Services Authority (DFSA). BJSSAM is duly authorised and regulated by DFSA. If you do not understand the contents of this document, you should consult an authorised financial adviser. This material may also include Funds which are not subject to any form of regulation or approval by the Dubai Financial Services Authority ("DFSA"). The DFSA has no responsibility for reviewing or verifying any Issuing Document or other documents in connection with these Funds. Accordingly, the DFSA has not approved the Issuing Document or any other associated documents nor taken any steps to verify the information set out in the Issuing Document, and has no responsibility for it. The Units to which the Issuing Document relates may be illiquid and/or subject to restrictions on their resale. Prospective purchasers should conduct their own due diligence on the Units.

Germany: This marketing publication/information is being distributed in Germany by J. Safra Sarasin (Deutschland) GmbH, Kirchnerstraße 6-8, 60311 Frankfurt am Main, for information purposes only and does not lodge claim to completeness of product characteristics. Insofar as information on investment funds is contained in this publication, any product documents are available on request free of charge from J. Safra Sarasin (Deutschland) GmbH, Kirchnerstraße 6-8, 60311 Frankfurt am Main in English and German language. To the extent that indicative investment options or portfolio structures are included, the following applies: The indicative investment options or portfolio structures presented in these documents and the underlying model calculations are based on the information and data provided to us in the context of the asset advisory discussion, and we have not checked them for accuracy or completeness. The indicative investment option/portfolio structure described here is thus intended as a guide and does not make any claim to comprehensive suitability but aims to inform you about the general possibilities that an investment entails. In order to provide you with a final investment recommendation that is tailored to your specific situation, we need further information, in particular on your investment goals, risk tolerance, experience and knowledge of financial services and products and your financial situation. This publication is intended to be distributed by J. Safra Sarasin (Deutschland) GmbH, Kirchnerstraße 6-8, 60311 Frankfurt am Main to clients domiciled or having their registered office in Germany and is directed exclusively at institutional clients who intend to conclude investment business exclusively as entrepreneurs for commercial purposes. This clientele is limited to credit and financial services institutions, capital management companies and insurance companies, provided that they have the necessary permission for the business operation and are subject to supervision, as well as medium and large corporations within the meaning of the German Commercial Code (section 267 (2) and (3) HGB).

**Gibraltar:** This marketing document is distributed from Gibraltar by Bank J. Safra Sarasin (Gibraltar) Ltd, First Floor Neptune House, Marina Bay, Gibraltar to its clients and prospects. Bank J. Safra Sarasin (Gibraltar) Ltd whose Registered Office is 57/63 Line Wall Road, Gibraltar offers wealth and investment management products and services to its clients and prospects. Incorporated in Gibraltar with registration number 82334. Bank J. Safra Sarasin (Gibraltar) Ltd is authorised and regulated by the Gibraltar Financial Services Commission. Telephone calls may be recorded. Your personal data will be handled in accordance with our Data and Privacy Statement. Where this publication is provided to you by Bank J. Safra Sarasin (Gibraltar) Limited: This document is approved as a marketing communication for the purposes of the Financial Services Act 2019. Nothing in this document is intended to exclude or restrict any liability that we owe to you under the regulatory system that applies to us, and in the event of conflict, any contrary indication is overridden. You are reminded to read all relevant documentation before making any investment, including risk warnings, and to seek any specialist financial or tax advice that you need. You are not permitted to pass this document on to others, apart from your professional advisers. If you have received it in error please return or destroy it.

Hong Kong: This document is disseminated by Bank J. Safra Sarasin Ltd, Hong Kong Branch in Hong Kong. Bank J. Safra Sarasin Ltd, Hong Kong Branch is a licensed bank under the Hong Kong Banking Ordinance (Cap. 155 of the laws of Hong Kong) and a registered institution under the Securities and Futures Ordinance (cap. 571 of the laws of Hong Kong).

Luxemburg: This publication is distributed in Luxembourg by Banque J. Safra Sarasin (Luxembourg) SA (the "Luxembourg Bank"), having its registered office at 17-21, Boulevard Joseph II, L-1840 Luxembourg, and being subject to the supervision of the Commission de Surveillance du Secteur financier – CSSF. The Luxembourg Bank merely agrees to make this document available to its clients in Luxembourg and is not the author of this document. This document shall not be construed as a personal recommendation as regards the financial instruments or products or the investment strategies mentioned therein, nor shall it be construed as and does not constitute an invitation to enter into a portfolio management agreement with the Luxembourg Bank or an offer to subscribe for or purchase any of the products or instruments mentioned therein. The information provided in this document is not intended to provide a basis on which to make an investment decision. Nothing in this



13 January 2023

document constitutes an investment, legal, accounting or tax advice or a representation that any investment or strategy is suitable or appropriate for individual circumstances. Each client shall make its own appraisal. The liability of the Luxembourg Bank may not be engaged with regards to any investment, divestment or retention decision taken by the client on the basis of the information contained in the present document. The client shall bear all risks of losses potentially incurred as a result of such decision. In particular, neither the Luxembourg Bank nor their shareholders or employees shall be liable for the opinions, estimations and strategies contained in this document.

**Monaco:** In Monaco this document is distributed by Banque J. Safra Sarasin (Monaco) SA, a bank registered in "Principauté de Monaco" and regulated by the French Autorité de Contrôle Prudentiel et de Résolution (ACPR) and Monegasque Government and Commission de Contrôle des Activités Financières («CCAF»).

**Panama**: This publication is distributed, based solely on public information openly available to the general public, by J. Safra Sarasin Asset Management S.A., Panama, regulated by the Securities Commission of Panama.

**Qatar Financial Centre (QFC)**: This material is intended to be distributed by Bank J. Safra Sarasin (QFC) LLC, Qatar ["BJSSQ"] from QFC to Business Customers as defined by the Qatar Financial Centre Regulatory Authority (QFCRA) Rules. Bank J. Safra Sarasin (QFC) LLC is authorised by QFCRA. This material may also include collective investment scheme/s (Fund/s) that are not registered in the QFC or regulated by the Regulatory Authority. Any issuing document / prospectus for the Fund, and any related documents, have not been reviewed or approved by the Regulatory Authority. Investors in the Fund may not have the same access to information about the Fund that they would have to information of a fund registered in the QFC; and recourse against the Fund, and those involved with it, may be limited or difficult and may have to be pursued in a jurisdiction outside the QFC.

**Singapore**: This document is disseminated by Bank J. Safra Sarasin Ltd., Singapore Branch in Singapore. Bank J. Safra Sarasin, Singapore Branch is an exempt financial adviser under the Singapore Financial Advisers Act (Cap. 110), a wholesale bank licensed under the Singapore Banking Act (Cap. 19) and regulated by the Monetary Authority of Singapore.

**United Kingdom**: This document is distributed from the UK by Bank J. Safra Sarasin (Gibraltar) Ltd, London Branch, 47 Berkeley Square, London, W1J 5AU, to its clients, prospects and other contacts. Bank J. Safra Sarasin (Gibraltar) Ltd offers wealth and investment management products and services to its clients and prospects through Bank J. Safra Sarasin (Gibraltar) Ltd, London Branch. Registered as a foreign company in the UK number FC027699. Authorised by the Gibraltar Financial Services Commission and subject to limited regulation in the United Kingdom by the Financial Conduct Authority and the Prudential Regulation Authority. Registration number 466838. Details about the extent of our regulation by the Financial Conduct Authority and Prudential Regulation Authority are available from us on request. Registered office 57 - 63 Line Wall Road, Gibraltar. Telephone calls may be recorded. Your personal data will be handled in accordance with our Data and Privacy Statement. Nothing in this document is intended to exclude or restrict any liability that we owe to you under the regulatory system that applies to us, and in the event of conflict, any contrary indication is overridden. You are reminded to read all relevant documentation relating to any investment, including risk warnings, and to seek any specialist financial or tax advice that you need. You are not permitted to pass this document on to others, apart from your professional advisers. If you have received it in error please return or destroy it.

© Copyright Bank J. Safra Sarasin Ltd. All rights reserved.

Bank J. Safra Sarasin Ltd Elisabethenstrasse 62 P.O. Box 4002 Basel Switzerland T: +41 (0)58 317 44 44 F: +41 (0)58 317 44 00 www.jsafrasarasin.ch